

POWERED BY COR2ED

A REVIEW OF *NTRK* GENE FUSIONS AND TRK INHIBITOR THERAPY IN GASTROINTESTINAL TUMOURS

Prof. Andrea Sartore-Bianchi Niguarda Cancer Center and University of Milano (La Statale) Milano, Italy

JANUARY 2021



Please note: Views expressed within this presentation are the personal opinions of the author.

They do not necessarily represent the views of the author's academic institution or the rest of NTRK CONNECT group.

This content is supported by an independent educational grant from Bayer.

Disclosures: Prof. Andrea Sartore-Bianchi has received honoraria from the following: Amgen, Bayer, Sanofi and Servier.

EXECUTIVE SUMMARY



- *NTRK* gene fusions are rare in GI tumours
- *NTRK* gene fusions are associated with microsatellite instability high (MSI-H) metastatic colorectal cancer (mCRC) and exclusive with other genomic alterations such as *BRAF* and *KRAS* mutations
- Positive safety and efficacy data with TRK inhibitors; larotrectinib and entrectinib in patients with gastrointestinal (GI) tumours harbouring *NTRK* gene fusions are available
- Results with larotrectinib and entrectinib demonstrated that such targeted therapies are efficacious in patients with GI tumours harbouring *NTRK* gene fusions

NTRK FUSION PREVALENCE AMONG SOLID TUMOURS INCLUDING GI TUMOURS



Cancers enriched for TRK fusions

Frequency >90% MASC Secretory breast carcinoma^b Cellular and mixed congenital mesoblastic nephroma^d Infanfile fibrosarcoma

Cancers harbouring TRK fusions at lower frequencies

Frequency 5% to 25% Gastrointestinal stromal tumour (pan-negative) Thyroid cancer Spitzoid tumours

Frequency <5%

Acute lymphoblastic leukaemia, acute myeloid leukaemia, histiocytosis, multiple myeloma and dendritic cell neoplasms Infantile sarcoma^d Breast cancer Colorectal cancer Cholangiocarcinoma High-grade glioma^b Head and neck cancer Lung cancer Pancreatic cancer

Melanoma Renal cell carcinomaª Sarcoma

^a Found in adult cancers only, unless indicated; ^b found in adult and paediatric cases;

^c found in adult cases as thyroid cancer and papillary thyroid cancer in paediatric cases;

^d found in paediatric cases only

Source: ESMO oncologyPRO module provided by NTRK Connect

GI, gastrointestinal; GIST, gastrointestinal stromal tumours; MASC, mammary analogue secretory carcinoma; NTRK, neurotrophic receptor tyrosine kinase; Ph-like ALL, Philadelphia chromosome-like acute lymphoblastic leukaemia; TRK, tropomyosin receptor kinase

1. Chen Y and Chi P. J Hematol Oncol. 2018;11:78

STATE OF THE STATE	

Tumour Type	NTRK gene fusions involved	Frequency
Breast secretory carcinoma	NTRK3	96%
Infantile fibrosarcoma	NTRK3	95.5%
MASC ~90%	NTRK3	89.1%
Congenital mesoblastic nephroma	NTRK3	72.0%
Spitz tumours and spitzoid melanoma	NTRK1	16.4%
Papillary thyroid carcinoma	NTRK1,3	8.8%
Intrahepatic cholangiocarcinoma	NTRK1	3.6%
Astrocytoma	NTRK2	3.1%
High-grade glioma	NTRK1,2,3	2.1%
Uterine sarcoma	NTRK1,3	2.1%
GIST	NTRK3	1.9%
Lung cancer	NTRK1,2	1.7%
Thyroid carcinoma	NTRK1,3	1.2%
Glioblastoma	NTRK1,2	1.2%
Sarcoma	NTRK1	1.0%
Ph-like ALL	NTRK3	0.7%
Colorectal cancer	NTRK1,3	0.61%
Melanoma	NTRK3	0.3%
Head and neck cancer	NTRK2,3	0.24%
Invasive breast cancer	NTRK3	<0.1%

As reported by Chen and Chi (2018)¹

NTRK FUSION OCCURRENCE WITH OTHER GENOMIC ALTERATIONS

NTRK connect® POWERED BY COR2ED

- Retrospective study of Flatiron Health-Foundation Medicine Clinico-Genomic Database (CGDB) who had nextgeneration sequencing (NGS) between Jan 2011 and July 2018
- Evaluable sample: 15,971 of 33,398 patients in the CGDB had one of 18 histologies where at least one *NTRK* fusion patient was identified
- *NTRK* gene fusions identified in 29 patients

Co-occurring biomarkers [*] , (%)	Cohort 1 (<i>NTRK</i> fusion) (N=29)	Cohort 2 (<i>NTRK</i> wild-type) (N=12,456)
TMB high (≥20 mut/mB)	6 (20.7)	657 (5.3)
TMB medium (<20, >5 mut/mB)	3 (10.3)	3239 (26.0)
MSI-H	3/17** (17.6)	94/7961 (1.2)
ALK rearrangement	0	162 (1.3)
BRAF rearrangement	1 (3.4)	820 (6.6)
ERBB2 rearrangement	0	470 (3.8)
EGFR rearrangement	1 (3.4)	962 (7.7)
ROS1 rearrangement	0	90 (.07)
KRAS rearrangement	3 (10.3)	4836 (38.8)

* Variants of "known" or "likely" functional status were included

** MSI status missing for 12 patients



Co-occurrence of the biomarkers *ALK, BRAF, ERBB2, EGFR, ROS1,* or *KRAS* = uncommon What about MSI-H and tumour mutation burden high (TMB-H) tumours?

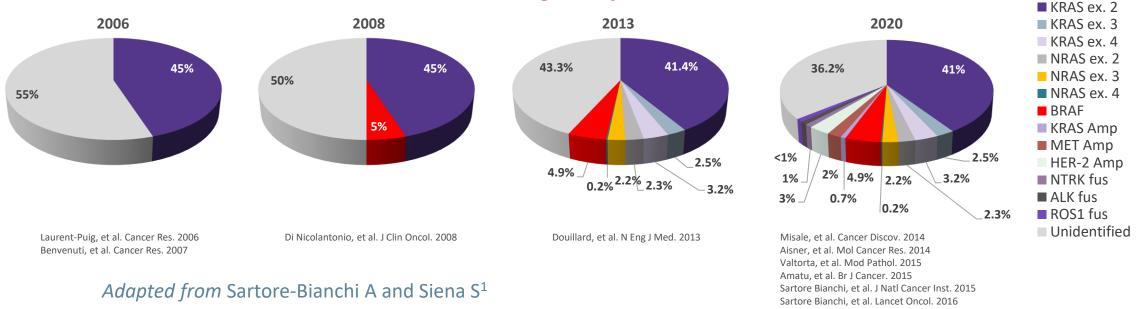
ALK, anaplastic lymphoma kinase; BRAF, serine/threonine-kinase B-Raf/proto-oncogene B-Raf; EGFR, epidermal growth factor receptor; NTRK, neurotrophic receptor tyrosine kinase; MSI-H, microsatellite instability high; mut/mB, mutations per megabase; TMB, tumour mutation burden Jiao X. et al. Ann Oncol. 2019;30 (Suppl_5):v-25-v54

NTRK FUSIONS IN THE MOLECULAR SEGMENTATION OF CRC¹



CRC has significant molecular heterogeneity

NTRK gene rearrangements are known to be enriched in certain CRC subpopulations, in particular microsatellite instability status



Molecular heterogeneity in metastatic CRC

ALK, anaplastic lymphoma kinase; Amp, amplification; BRAF, serine/threonine-kinase B-Raf/proto-oncogene B-Raf; CRC, colorectal cancer; ex, exon; fus, fusion; NTRK, neurotrophic receptor tyrosine kinase

1. Sartore-Bianchi A and Siena S. Handb Exp Pharmacol 2018;249:145-69

PREVALENCE OF TARGETABLE FUSIONS IN COLON CANCER



Around 21,000 CRC tissue specimens characterized by Foundation Gene panels

18,107 patients tested for microsatellite instability (MSI) (4.5% of MSI CRC tumours)

KINASE	N (%) 18,107	% MSI
ALK	17 (0.09%)	14.3%
BRAF	23 (0.12%)	16.7%
FGFR2	4 (0.02%)	75%
NTRK1	26 (0.14%)	84.6%
NTRK3	3 (0.0016%)	100%
RET	28 (0.15%)	50%
TOTAL	101 (0.5%	46%

MSI-H enriched with NTRK gene fusions

ALK, anaplastic lymphoma kinase; BRAF, serine/threonine-kinase B-Raf/proto-oncogene B-Raf; CRC, colorectal cancer; FGFR2, fibroblast growth factor receptor 2; MSI-H, microsatellite instability high; NTRK, neurotrophic receptor tyrosine kinase

Source: Madison R. Ann Oncol. 2018;29 (Suppl_8):viii150-viii204

IN dMMR CRC, GENE FUSIONS ARE ENRICHED WITH MHL1 HYPERMETHYLATION





NTRK gene fusions associated with **MHL1** hypermethylation and mutually exclusive with **BRAF** and **KRAS** mutations

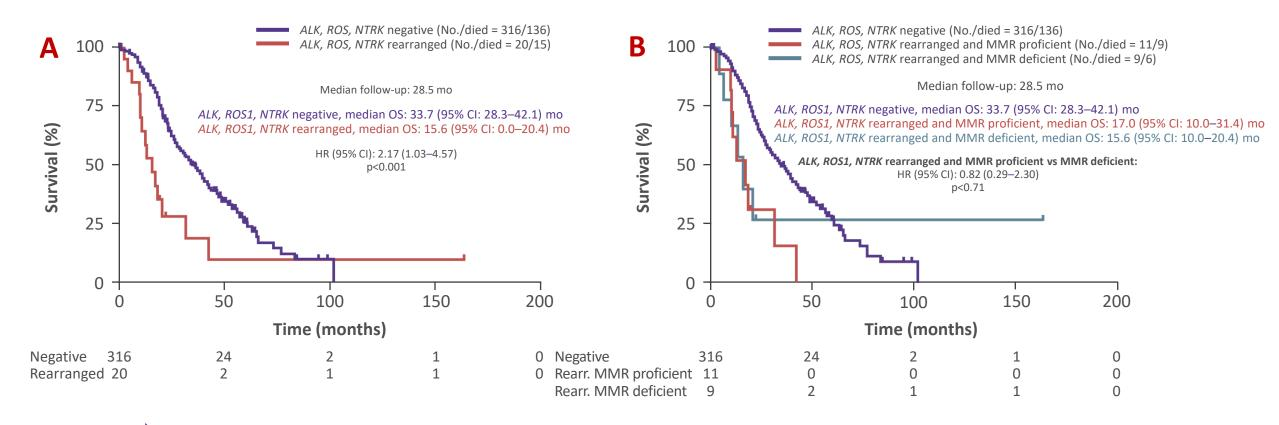
BRAF, serine/threonine-kinase B-Raf/proto-oncogene B-Raf; CRC, colorectal cancer; dMMR, deficient mismatch repair; LOH, loss of heterozygosity; LS, Lynch syndrome; MLH1, MutL homolog 1; pMMR, mismatch repair proficient Source: Wang J, et al. Mod Pathol. 2019;32:1053-64

PROGNOSTIC SIGNIFICANCE OF NTRK GENE FUSIONS IN dMMR mCRC



10

Overall survival in CRC patients with ALK, ROS1, NTRK rearrangements (A) and according to deficient/proficient MMR status (B)



could NTRK gene fusions be a prognostic biomarker in dMMR mCRC?

ALK, anaplastic lymphoma kinase; CI, confidence interval; dMMR, deficient mismatch repair; HR, hazard ratio; mCRC, metastatic colorectal cancer; MMR, mismatch repair; mo, months; NTRK, neurotrophic receptor tyrosine kinase; OS, overall survival Source: Pietrantonio F, et al. J Natl Cancer Inst. 2017; 109(12). doi: 10.1093/jnci/djx089

TRK INHIBITORS: ENTRECTINIB EFFICACY AND SAFETY IN NTRK FUSION POSITIVE GI TUMOURS



Entrectinib = potent inhibitor of TRK, ROS1 and ALK tyrosine kinase



Efficacy

	Total (n=74)	GI tumours (n=12)
BICR ORR, %	63.5	50.0
mPFS, month	11.2	7.1
mOS, month	23.9	16.0
mDoR, month	12.9	12.9

Safety profile

58.7% TRAE: grade 1-2 Dysgeusia (39.7%), fatigue (31.5%), dizziness (27.2%) and constipation (24.0%) TRAEs led to dose discontinuation in 24.6% of patients, interruptions in 27.0% and discontinuations in 4.6%

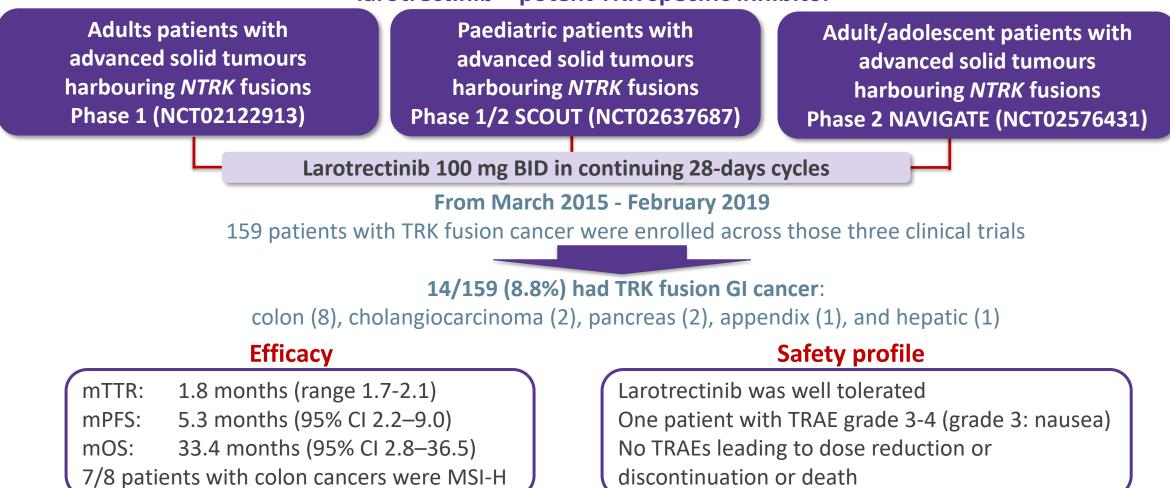
ALK, anaplastic lymphoma kinase; BICR, blinded independent central review; GI, gastrointestinal; mDoR, median duration of response; mOS, median overall survival; mPFS, median progression-free survival; NTRK, neurotrophic receptor tyrosine kinase; ORR, overall response rate; TRAE, treatment-related adverse event; TRK, tropomyosin receptor kinase

Source: Patel M, et al. Ann Oncol. 2020;31 (suppl_3):232-3

TRK INHIBITORS: LAROTRECTINIB EFFICACY AND SAFETY IN *NTRK* FUSION POSITIVE GI TUMOURS



larotrectinib = potent TRK specific inhibitor



BID, twice a day; GI, gastrointestinal; mOS, median overall survival; mPFS, median progression-free survival; MSI-H, microsatellite instability high; mTTR, median time to response; NTRK, neurotrophic receptor tyrosine kinase; TRAE, treatment-related adverse event; TRK, tropomyosin receptor kinase

Source: Berlin J, et al. J Clin Oncol 38 (no. 4_suppl):824-824

CONCLUSIONS



- *NTRK* gene fusions are rare in GI tumours but can represent an impactful therapeutic option
- High likelihood of occurrence of *NTRK* gene fusions in tumours with MSI-H, TMB-H and MHL1 hypermethylation has been demonstrated in colorectal cancer, it is therefore important to look for this therapeutic target at least in this subset of patients
- We now have focused subgroup analyses of pivotal trials with TRK inhibitors demonstrating efficacy and safety of larotrectinib and entrectinib, the two approved and available TRK inhibitors, in patients with GI tumours including colorectal, pancreatic and biliary tract histology
- It should be further investigated how to improve selection of patients with GI tumours to test for *NTRK* fusions in the lab and what are the best strategies to prevent/overcome acquired resistance to TRK inhibitors in the clinic

GI, gastrointestinal; mCRC, metastatic colorectal cancer; MSI-H, microsatellite instability high; NTRK, neurotrophic receptor tyrosine kinase; TMB-H, tumour mutation burden high; TRK, tropomyosin receptor kinase

REACH NTRK CONNECT VIA TWITTER, LINKEDIN, VIMEO & EMAIL OR VISIT THE GROUP'S WEBSITE http://www.ntrkconnect.info



Follow us on Twitter **@ntrkconnectinfo** Follow the MTRK CONNECT group on LinkedIn

in





Email froukje.sosef @cor2ed.com



NTRK CONNECT Bodenackerstrasse 17 4103 Bottmingen **SWITZERLAND**

Dr. Froukje Sosef MD

69)

 \square

+31 6 2324 3636

froukje.sosef@cor2ed.com

Dr. Antoine Lacombe Pharm D, MBA



+41 79 529 42 79

antoine.lacombe@cor2ed.com \square



Heading to the heart of Independent Medical Education Since 2012