

POWERED BY COR2ED

MEETING SUMMARY

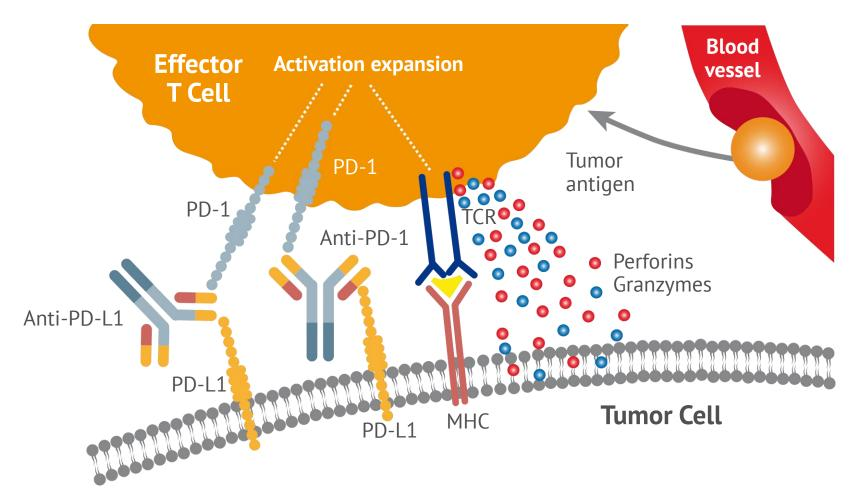
ASCO GU, FEBRUARY 16-18 2017, ORLANDO, USA

STEVEN JONIAU, MD, PHD
ASSOCIATE PROFESSOR IN THE DIVISION OF UROLOGY,
DEPARTMENT OF DEVELOPMENT AND REGENERATION,
UNIVERSITY HOSPITALS LEUVEN, BELGIUM

NOVELTIES ON BLADDER CANCER FROM ASCO-GU

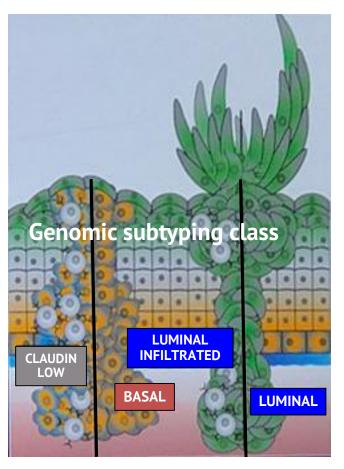
PD-L1





CLASSES IN SINGLE SAMPLE CLASSIFIER (GSC)





Umbrella cells

Intermediate cells

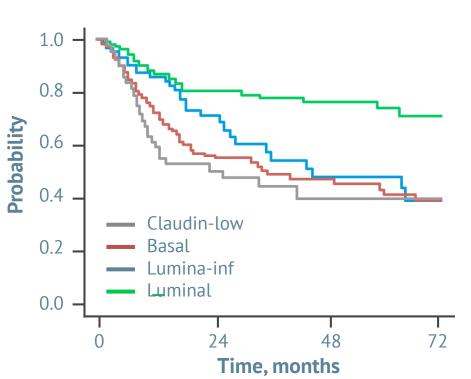
Basal cells Basal memebrane Submuscosal layer

Muscle tissue

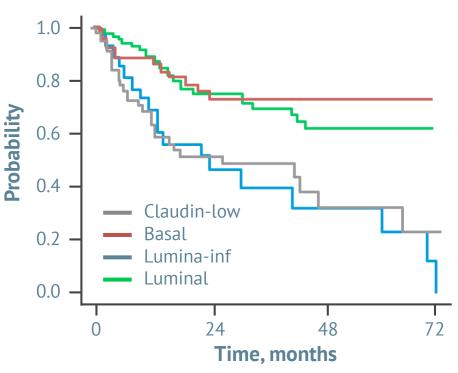
CLINICAL SIGNIFICANCE: OVERALL SURVIVAL







with neoadjuvant chemotherapy



CONCLUSIONS



- Confirms finding that basal tumors appear to benefit significantly from platinum-based chemotherapy
 - Benefit to basal subtype appears to be regardless of down-staging
 - Does not automatically follow that other subtypes do not benefit from neoadjuvant chemotherapy
- Findings require prospective validation before implementation in clinical practice

BACKGROUND: NMIBC AFTER BCG



- Optimal management for patients with BCG- unresponsive NMIBC remains to be established
 - Valrubicin (FDA approved for CIS) 10% 1 yr DFS
 - Intravesical gemcitabine, gemcitabine/mitomycin, and various taxane preparations investigated
 - Overall, studies limited by relatively small number of patients included, modest efficacy
- AUA NMIBC guidelines include clinical trial enrollment as option

DEVELOPMENT AND PRECLINICAL ACTIVITY OF rAd-IFNα/Syn3



- rAd-IFN α = recombinant adenovirus
- Syn3 = excipient (enhances adenoviral transduction of NMIBC cells)
- Ad-IFN α /Syn3 induced the regression of human bladder cancer growing in athymic nude mice
- Sustained, high urinary IFNα levels noted
- No major toxicity in preclinical studies

PHASE II TRIAL DESIGN



- Open-label, parallel-arm US multicenter trial
 - 13 centers
 - Trial conducted from 2012-2015
- Eligible patients = HG NMIBC after BCG
 - BCG refractory failure to achieve disease-free state 6 months after induction + maintenance or re-induction at 3 months
 - BCG relapse recurrence within 1 year after CR

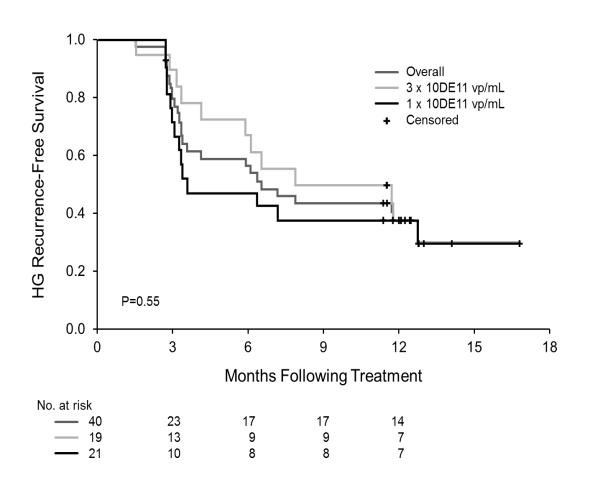
PHASE II TRIAL DESIGN



- Patients randomized 1:1 to receive intravesical rAd-IFN α /Syn3 at dose of 1 vs 3 x 10^{11} vp/mL
- Patients maintaining CR could be re-treated every 3 months, up to month 12
- Primary endpoint = 12 month high-grade recurrence-free survival
 - Defined by biopsy
 - Goal = 25% 12 month HG RFS

HIGH-GRADE RECURRENCE-FREE SURVIVAL





INTRAVESICAL rAD-IFNα/Syn3 PHASE II TRIAL: CONCLUSIONS



- 35% 12 month high-grade recurrence-free survival
 - In heavily pre-treated population
- 50% 12 month high-grade recurrence-free survival in patients with papillary-only (Ta/T1) disease
- Tolerable treatment schedule
- Acceptable toxicity



GU CONNECT Bodenackerstrasse 17 4103 Bottmingen SWITZERLAND

Dr. Antoine Lacombe
Pharm D, MBA
Phone: +41 79 529 42 79
antoine.lacombe@cor2ed.com

Dr. Froukje Sosef MD Phone: +31 6 2324 3636 froukje.sosef@cor2ed.com

